
## Sportsman 450 / 570 pinion cover assembly

## Accessories and tools for installation


- 5mm drill bit
- Allen wrench
- Threadlocker glue
- Thread tap m6x1
- Drill




Tap pin spring out.



Remove vent hose.




Unplug front differential connector.



Open mounting bolts and remove differential.




Drill screw to seal and bull seal out.



Tap pinion cover on the spot.



Use a clamp to hold the pinion cover in place.




Drill holes.



Make threads.



Use a threadlock glue when installing bolts.



Reinstall front differential in place.

